
OKLAHOMA SCHOOL TESTING PROGRAM

PARENT, STUDENT, AND TEACHER GUIDE

ENGLISH LANGUAGE ARTS, MATHEMATICS & SCIENCE 2021–2022 GRADE 8



Oklahoma School Testing Program Administration Dates

2021-2022 School Year English Language Arts, Mathematics, and Science

> Online Testing Window April 20-May 17, 2022

> Paper Testing* Window April 20-May 3, 2022

cognia

Developed and published under contract with the Oklahoma State Department of Education by CogniaTM, 9115 Westside Parkway Alpharetta, GA 30009. Copyright © 2022 by the Oklahoma State Department of Education. All rights reserved. Only State of Oklahoma educators and citizens may copy, download, and/or print the document, located online at oklahoma.onlinehelp.cognia.org/parent-student-teacher-guides/. Any other use or reproduction of this document, in whole or in part, requires written permission of the Oklahoma State Department of Education and the publisher. All brand and product names found in this publication are the trademarks of their respective owners.

^{*}under special circumstances only



STATE SUPERINTENDENT of PUBLIC INSTRUCTION OKLAHOMA STATE DEPARTMENT of EDUCATION

Dear Families and Educators,

In order to expand instructional time and optimize student learning, the Oklahoma School Testing Program (OSTP) takes place in the final weeks of the school year for elementary and middle school students. Districts may select the dates that best fit their academic calendars within the approved testing window located at https://sde.ok.gov/office-assessments. Preliminary test results will be available online in June to families through the Oklahoma Parent Portal.

To access the Oklahoma Parent Portal and view past or new test results for your student, visit https://okparentportal.emetric.net/login. To create an account, you will need your student's 10-digit Student Testing Number (STN) and date of birth. If you do not know your student's STN please contact your student's school. The Oklahoma Parent Portal can help families monitor academic progress over time as well as provide specific information on needed support or enrichment to keep the momentum building.

For an overview of the tests and digital version of the OSTP Parent, Student and Teacher Guides please visit https://sde.ok.gov/oklahoma-school-testing-program-ostp-families. In the guides, you will find an explanation of what is covered in each test and sample questions to become familiar with the test format. These will help you and your student understand what to expect.

OSTP tests measure your student's progress in learning the Oklahoma Academic Standards for English language arts, mathematics and science. To learn more about the subject standards, which show what students should know and be able to do in each grade level, please visit https://sde.ok.gov/oklahoma-academic-standards.

If you have questions, please contact your school or the State Department of Education at (405) 521-3341 or assessments@sde.ok.gov.

Sincerely,

Joy Hofmeister

Je Ab Jonester

State Superintendent of Public Instruction

TABLE OF CONTENTS

Administration Dates	
Superintendent Letter	
The Oklahoma School Testing Program	
Helping Your Student Prepare	
Grade 8 English Language Arts (ELA)	
What is my student learning?	
How can I help my student at home?	
English Language Arts Practice Questions	
Grade 8 Mathematics (Pre-Algebra)	
What is my student learning?	
How can I help my student at home?	
Mathematics Practice Questions	
Grade 8 Science	
What is my student learning?	
How can I help my student at home?	
Science Practice Questions	
Answer Keys	
An arrow Ch a at	INCIDE DACK COVED

THE OKLAHOMA SCHOOL TESTING PROGRAM

Federal law requires all students to be assessed in English Language Arts (ELA) and Math each year in grades 3–8 and once in high school. Federal law also requires students to be assessed in Science once in grades 3–5, 6–9, and 10–12. The grade and subject level tests delivered through the Oklahoma School Testing Program (OSTP) meet federal law. Oklahoma educators were instrumental in building our state tests to ensure alignment to our Oklahoma Academic Standards (OAS). State tests provide a common measure of students' performance relative to our academic standards. The Oklahoma Academic Standards (OAS) serve as a road map for what students should know and be able to do at each grade-level. Measuring real-world skills like problem-solving and critical thinking, state tests provide a valid way to measure students' progress in gaining the knowledge, skills, and abilities they need to be ready for the next grade, course, or level. Results from state tests can be used to inform school or district level changes to programs and curriculum. They also help schools measure how students in a given class, school, or district are performing in relation to other students who take the same test. As such, OSTP State Tests serve as a component of the state's accountability system—the Oklahoma School Report Card.

This year, students in grade 8 will take assessments in English Language Arts (ELA), Mathematics, and Science. This *Parent, Student, and Teacher Guide* contains information to give you an idea of what your student is learning and being tested on and how you can help at home.

Helping Your Student Prepare

As a parent, there are a number of ways that you can support your student's learning habits on a daily basis that will help him or her be more prepared when it's time to be tested.

Here are some ideas to consider before your student takes a test.

- Make sure your student gets plenty of rest and has a well-balanced diet.
- Reassure your student that the test is just one opportunity to show what he or she knows.
 Classwork, projects, and other tests also show how much a student has learned throughout the year.

GRADE 8 ENGLISH LANGUAGE ARTS (ELA)

What is my student learning?

In grade 8, students analyze high-quality, complex fiction and nonfiction texts. Students can cite the textual evidence that most strongly supports an analysis or critique. Students can analyze arguments by questioning a writer's assumptions and assessing the accuracy of his or her claims. Students become more adept at reading closely and uncovering evidence to use in their own writing. For instance, students can write an analysis about two or more texts on the same topic that provide conflicting information and identify whether the disagreement is over facts or interpretation. Students can analyze how point of view can be changed to create specific effects such as dramatic irony and investigate how particular passages within a text connect to one another to advance the plot, reveal a character, or highlight an idea. Students develop a rich vocabulary of academic words, which they use to speak and write with more precision. Students demonstrate a solid understanding of correct English grammar, usage, and mechanics in their speaking and writing.

Students write at higher levels, strengthening their skills of organizing ideas, concepts, and information into broader categories; choosing relevant facts well; using varied transitions to clarify or show the relationships among ideas; and using active and passive voice purposefully. Students contrast their claims with alternate or opposing claims. In argument essays, students use words and phrases to clarify the relationships and transitions among claim(s), counterclaims, reasons, and evidence.

How can I help my student at home?

- Make time to read with your student. You can read different books silently in the same room, or you can read the same book.
- Ask your child about the book she or he is currently reading. Which characters are most relatable? What will happen next? What is the point of the story?
- Think of a current topic in the news and find an opinion article about it. Read it with your child, and then have your child identify the strongest and weakest arguments in the piece.
- Find an editorial written by someone who shares a different stance or belief on the topic. Read it with your child, and identify the strongest and weakest reasoning or evidence in the piece. Then think of reasons that support your line of thinking.
- Keep a list of new or interesting words you find in the books and news that you and your child read. Display the list in a prominent place like the refrigerator or bathroom mirror.
- Find an interesting sentence from a book or news story. Copy it down, and work with your student to imitate its sentence structure with a new sentence of your own. Discuss what makes the sentence structure interesting and what effect it may have on the reader.

English Language Arts Practice Questions

The OSTP Grade 8 ELA Assessment consists of selected-response (multiple-choice) and an extended constructed response question designed to measure our Oklahoma Academic Standards. The practice questions you see here represent the types of questions and interactions your student will see when they take the state test. The tests are designed to be administered on the computer and feature a variety of tools and interactive questions that are more engaging and aligned with $21^{\rm st}$ century teaching and learning practices. The OSTP Practice Test platform can be accessed using the information shown below:

URL: https://okpracticetest.cognia.org/student/login

Login credentials are not required for the Practice Test. Use the drop-down menu under "Select a Test" to select OSTP Practice Test. Then click "Go."

Note: If login credentials are requested, clear your browser's cache and relaunch the Practice Test.

A student's performance on the sample items provided in the OSTP Practice Test platform and in this guide does not predict their overall performance on the OSTP Assessment. The purpose of the sample items is to allow students and parents to familiarize themselves with the types of questions that may be seen. An explanation as to why a particular response is correct or incorrect is located at the end of this guide with the answer key.

For more information about the Grade 8 ELA Standards and/or Assessment, visit the Test and Item Specs at: https://sde.ok.gov/sites/default/files/documents/files/OK_21-22_TIS_ELA_G8_ADA.pdf.

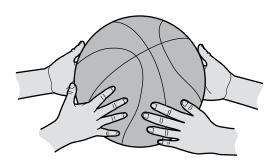


Directions

Read each question and choose the best answer. Then mark your answer on the answer document. Make sure you find the question number on the answer document that matches the question number in the English Language Arts Test.

Read this passage. Then answer the questions that follow.

Lifelong Friends



- Megan's family moved in down the street the summer of our third-grade year. I can still remember the feeling of excitement when Mr. Jackson, our next-door neighbor, mentioned to my dad that the new family had a girl my age. I was thrilled. I was looking forward to having a best friend!
- We became inseparable almost immediately, spending every waking moment together. All of my expectations for the potential friendship turned out just as I had anticipated. The first day of school that August was a bit of a disappointment for us when we were not in the same class, but we both eventually came to the realization that it was actually in our best interest, for we would most certainly have too much fun if we were in the same class together. It is unbelievable that five years have passed since then.
- Megan has a basketball net on her garage, and throughout the years, we have spent countless hours shooting baskets. We both actually became pretty good, and in sixth grade decided to try out for our school's basketball team. We both made the team and became starters, thriving on the support we gave one another. When one of us had a disappointing game, the other provided an encouraging pep talk.
- We started eighth grade last August, and at the onset of the season, Coach called all of the starters into his office to discuss the added pressure that would be thrust upon us this year. With high school quickly approaching and coaches scrutinizing our every move on the court, there would be a lot of added pressure. He asked Megan and me to wait around after everyone else left. After the locker room had cleared, he told us that a number of high school coaches were talking about the two of us, and how we both seemed



to be really strong candidates for the middle school all-city team. We left his office feeling self-assured, reveling at the possibility of both of us being selected for the honor.

- 5 "One thing for sure, though," Megan said in a suddenly sobering tone, "let's not let this opportunity come between us."
- 6 "What do you mean?" I questioned.
- 7 "Well, I know that we're both pretty confident about being selected," Megan said, "but what if one of us makes it, and the other doesn't?"
- 8 "No way," I said. "That's not going to happen," I insisted, squashing the idea before it could grow.
- Well, the season marched on at a swift pace, and we alternated being the standout of each game. But then, things changed. Megan had three outstanding games in a row. Coach called me aside and told me to relax because he thought I was putting too much pressure on myself and was forcing too many of my shots. But the more I tried to relax, the worse I played.
- It was my worst fear, but unexpectedly, things started to change between Megan and me. The friendly competition we once enjoyed transformed into a rivalry. By the end of the season, Megan and I were barely acknowledging each other.
- The announcement of the middle school all-city team came about a week after the conclusion of the season, and as I anticipated, Megan made the team, and I did not. I struggled to utter a sincere "Congratulations."
- The end of the school year brought the beginning of an unsettling summer. Our faltering friendship found me with plenty of time on my hands. By the beginning of July, I had recurring thoughts about how foolish I had been to let pettiness and jealousy seep into our friendship. I struggled with the thought of apologizing to Megan, but pride and embarrassment hindered me from doing the admirable thing.
- Megan must possess psychic powers because, not a week later, the doorbell rang and Mom called out, "It's Megan." I struggled with the thought of facing the inevitable.
- "Hey," Megan struggled to say, but continued, "how's it going?"
- 15 "I'm hanging in there," I replied.
- There was an awkward moment of silence when I finally uttered, "Listen, Megan, I was wrong to let jealousy interfere with our friendship. I know it's a lot to ask for you to accept my apology, but I'm really sorry."
- 17 "No problem," Megan responded. "I was getting pretty conceited with all of the attention I was getting."
- "I sure learned a valuable lesson from all of this," I said. "Nothing is worth jeopardizing a friendship like ours."
- 19 "You're right about that," she said. "Let's go shoot some baskets."



1 In paragraph 4, the word <u>scrutinizing</u> means

- **A** unfairly judging.
- **B** closely watching.
- **C** loudly criticizing.
- **D** passionately cheering.

Which sentence is the best summary of paragraphs 3 and 4?

- **F** Megan and the narrator are warned by the coach about pressures that may be directed toward them as starters on their school team.
- **G** Megan and the narrator are confident in their individual basketball abilities and provide support to each other as they play on school teams.
- **H** Because Megan and the narrator have skills in basketball and spend a great deal of time practicing and supporting each other, they have been encouraged by their coach to try out for a special city team.
- **J** Since they first began playing basketball in sixth grade, Megan and the narrator have been starters on their school teams, and they continue to demonstrate their talents as members of the eighth-grade team.



3 Read the sentence.

The friendly competition we once enjoyed transformed into a rivalry.

This sentence contributes to the meaning of the passage by

- **A** identifying the conflict.
- **B** introducing the theme.
- **C** describing the characters.
- **D** developing the point of view.

What effect does the use of the first-person point of view have on the role of the narrator in the story?

- **F** The narrator provides all the thoughts, actions, and feelings of all the other characters in the story.
- **G** The narrator shares with the reader her personal events, thoughts, and feelings as a main character in the story.
- **H** The narrator relays the story as only an observer of the action of the other characters and not as an active participant.
- **J** The narrator focuses on trying to convince the reader that her actions are more important than those of the other characters in the story.



Read this passage. Then answer the questions that follow.

Ice Cube On a Wire



- 1 When the pressure's on, ice can get a grip.
- 2 For this activity you need a thin, strong wire about two feet long. You can find a good one by carefully unraveling a strand from the bundle of thin wires used to make a thicker wire for hanging up a picture frame.
- Using this wire and two sticks or pencils, make a one-foot-long wire with a handle at each end. To do it, wind one end of the wire around one stick. Then twist the short end of the wire around the longer end to hold it tightly to the pencil. Repeat these steps to attach the opposite end of the wire to the other stick.
- 4 Place an ice cube on top of a tin can. Holding one of the pencils in each hand, press the wire down across the top of the ice cube.
- Now comes the only tricky part. You must keep pressing down steadily and firmly—but not so hard that you break the wire. Slowly, the wire will sink into the ice.
- It is strange to think that you can cut into ice with a wire. But if you look carefully, you will see that you are not cutting the ice cube into two pieces. The wire ends up threaded right through the ice.



How It Works

- 7 Like heat, pressure can prevent water from freezing into ice. Pressure can also melt ice.
- If you force a fine wire down hard enough against ice, the pressure underneath the wire can be great enough to melt the ice. As the wire sinks, the water freezes again above the wire.
- 9 A thick wire doesn't work. A person would have to press down very hard to create enough pressure under a large wire.
- To create an interesting effect, use ten-pound nylon fishing line instead of wire. Fishing line is harder to press into the ice, but it can be more fun because the fishing line is almost invisible in dim light.

How does the author organize the information in paragraphs 7 through 10?

- **A** by sequencing the processes and steps for using pressure in the ice activity
- **B** by describing problems and providing solutions for applying pressure in the wire activity
- **C** by providing the cause and effect of different wire sizes on the pressure used in the ice activity
- **D** by making a claim about how pressure is used in the ice activity and providing evidence to support the claim



6 Which sentence is an opinion?

- **F** For this activity you need a thin, strong wire about two feet long.
- **G** Now comes the only tricky part.
- **H** Like heat, pressure can prevent water from freezing into ice.
- **J** Pressure can also melt ice.

7 This selection is mainly about

- **A** a surprising fact about wires.
- **B** an entertaining science activity.
- **C** a lesson in temperature changes.
- **D** an experiment showing how ice forms.

8 Which would be the <u>best</u> way to test the accuracy of this information?

- **F** ask a teacher
- **G** do the activity
- **H** search the Internet
- **J** read about it in a book



A student wrote a report on a historic home. Read the first part of the report, think about what suggestions you would make, and then answer the question.

The Mount Laurel Home and Estate—Part 1

- 1 The Mount Laurel Home and Estate was built in 1780 and was the primary
- 2 residence for the Robert Clayton family for several generations. In 1927, the
- 3 home and grounds were placed on the historical register and donated to the
- 4 public.
- 5 Last year, conservationists restored the home and opened it for tours.

About Robert Clayton

- 6 Robert Clayton (1742–1793) was an American colonist in Massachusetts.
- 7 Although he was only marginally involved in early American politics. Robert
- 8 Clayton was a contemporary of the Founding Fathers. And reportedly once dined
- 9 with George and Martha Washington. Excused from serving in the Revolutionary
- 10 War because of health problems, he earned his wealth through trading. He
- 11 married Mary Culpepper in 1770, and together they raised five sons and three
- 12 daughters. He died of pneumonia at the age of 51.



9 What change, if any, should be made to the sentences in lines 7-9?

- A Although he was only marginally involved in early American politics, and he was a contemporary of the Founding Fathers. And reportedly once dined with George and Martha Washington.
- **B** Although only marginally involved in early American politics. Clayton was a contemporary of the Founding Fathers, and he reportedly once dined with George and Martha Washington.
- **C** Although only marginally involved in early American politics, Clayton was a contemporary of the Founding Fathers, and he reportedly once dined with George and Martha Washington.
- **D** no change



Read the next part of the report, think about what suggestions you would make, and then answer the question.

About the Mount Laurel Home and Estate—Part 2

- 13 The Mount Laurel Home and Estate includes five structures: the main house,
- 14 the kitchen, the icehouse, the barn, and the blacksmith shed. The division of the
- 15 kitchen from the main house was common at the time because of the risk of fire.
- 16 The grounds of the estate cover approximately 250 acres. The gardens, the barn,
- 17 and the blacksmith's shed are maintained as they were during Clayton's lifetime.
- 18 Visitors can talk with a blacksmith as he works and see live animals in the barn.

10 What is the mood of the verb includes in line 13?

- **F** indicative
- **G** imperative
- **H** conditional
- **J** subjunctive



Practice Writing Task

Presented on the following pages is a practice Writing Task. This may be used as a classroom activity to help students prepare for the state assessment.

WRITER'S CHECKLIST
☐ Is the topic addressed in my writing?
☐ Have I written to the requested mode?
\square Have I included information from both passages in my writing?
☐ Are my ideas expressed in complete sentences?
☐ Do I explain or support my ideas with enough details?
☐ Are the details I included directly related to my topic?
\square Are my ideas arranged in clear order for the reader to follow?
\square Do my paragraphs have topic sentences when appropriate?
Do I start each sentence with a capital letter and capitalize other appropriate words?
☐ Have I used correct punctuation at the end of each sentence and within each sentence?
☐ Is my spelling correct throughout my writing?
☐ Will the reader be able to read my handwriting?



Directions:

Today you will be tested in English Language Arts. For this test, you will read two passages, then respond to a writing prompt. It is important that you do your best. If you are not sure of the writing prompt, you should still attempt to answer it.

You may use your planning page for planning. You might consider using a web, cluster, list, story map, or any other method to help you organize your writing. Be sure to write your answer on the five lined pages provided in your answer document.

Using the Writer's Checklist tool, check your writing for paragraphing, grammar, spelling, punctuation, and the use of Standard English. Only your writing in the answer space will be scored.

When scorers evaluate your writing, they will look for evidence that you can:

- address the prompt;
- develop your ideas thoroughly;
- organize your ideas;
- stay focused on your purpose for writing;
- make your writing thoughtful and interesting; and
- use correct spelling, capitalization, punctuation, grammar, usage, and sentence structure.



Practice Writing Topic:

People have different viewpoints about whether animals, including endangered animals, should live in the wild or in man-made environments. Write an argumentative essay about whether any animal should be kept in a controlled environment, such as zoos or nature parks. Be sure to state a claim and address an opposing viewpoint using evidence presented in both passages.

Before you begin planning and writing your response, read the two passages:

- 1. "The Impact of Animal Protection"
- 2. "Do Animals Lose in Zoos?"

The Impact of Animal Protection

- Throughout history, human activities have changed or destroyed the habitats that animals need to survive. One of these activities has been the construction of roads and buildings in areas that were once wild. Building in these areas has destroyed animal homes, food, or water supplies. People have also cut down trees for lumber, which has destroyed the homes of animals living in those trees. Likewise people have hunted animals for their meat, fur, or other body parts. In addition, pollution caused by humans has affected some of the places that animals live.
- Due to animals' habitats being disturbed as well as other reasons, scientists and researchers track animals in the wild to see if their numbers are changing. When an animal's numbers decrease until they are at risk of disappearing completely, they may be classified as threatened or endangered. When there are no more of the species left in the world, they are classified as extinct. As some animals become extinct, other animals are affected. Because some human activities can have a negative impact on animals, many people believe that animals must be protected.
- One way that people have tried to protect animals from extinction is to establish nature parks and sanctuaries. People cannot build or hunt in those areas, and rangers are there to watch over the animals. The public is often allowed to enjoy these animals by driving through the reserves and viewing the animals in a wide-open atmosphere.



- 4 Many nature parks have programs that keep animals in protected places. By putting them in controlled environments, the animals can live safely, and their numbers can increase through supervised breeding programs. However, in these environments animals many times cannot choose their own mates as they do when living in the wild. Issues with this type of forced breeding have been seen in zoos when a male and female fail to have offspring.
- In man-made animal habitats, animals are fed on a regular schedule, receive medical care, and are protected from predators and hunters. The goal is to properly care for animals that may not survive in the wild. After time though, some of these animals may be released back into their wild habitats. However, if not handled properly, this release can be dangerous for animals since they will now be forced to hunt for prey and use their instincts and survival skills once again.
- 6 Keeping animals protected has proven to be beneficial and increase the populations of endangered animals. These programs have helped bring several animals—black-footed ferrets, California condors, red wolves, golden lion tamarins, and others—back from near extinction over the last 30 years.
- Despite saving animals that were close to extinction, protecting animals in a controlled environment is not always the best plan. When animals are in these environments, they are isolated from other animals, their ability to hunt and their natural diet is limited, and the space they have to roam is decreased. In the wild, animals share their territory with other species, and the idea of survival of the fittest is very apparent. When animals are taken out of the wild, the innate instincts they have to survive are suppressed and, in some cases, completely gone.
- By allowing endangered animals to live in a protected environment, animals are able to reproduce and be saved from extinction, but it is not a catchall to resolve all of the issues when protecting animals. For those that are released into the wild, the hope is that they can relearn how to find food and take care of themselves. Even though nature parks are trying to mimic the wild, they are not able to do that completely.



Do Animals Lose in Zoos?

- Zoos have been around for centuries. In the past, zoos were a simple collection of animals in cages. Many animals in early zoos were diseased and treated poorly. Zoos today are very different. Modern zoos pride themselves as centers for scientific study and research. They focus on animal welfare and are on a mission to educate people about animals and protect the animals in the wild.
- Animals in zoos live longer than animals in the wild. They are well fed, protected from predators, and treated by veterinarians. Seeing majestic animals in a controlled environment creates a sense of amazement and wonder. A study published by the National Science Foundation actually shows that visiting a zoo changes a person's attitude toward animals. If people are not able to see the animals, they will not be inspired to protect them.
- However, critics of the modern zoo compare the zoo to a prison. Animals need room to climb, fly, swim, roam, or run. They need room to live a healthy life. When animals are confined in small spaces, it has a negative impact on their behavior and health. Polar bears have been observed swimming in circles. Parrots have groomed themselves until they have no feathers left. Big cats have been seen endlessly pacing. When animals are not behaving as they normally would in the wild, visitors are not observing natural behaviors.
- 4 Zoos spend millions of dollars to create bigger and better animal enclosures in order to improve the conditions for the animals. Zoos also help to raise millions of dollars to support conservation projects in Africa and Asia. Some of the money is used to create sanctuaries to help protect animals in their natural environment. Although animals should be protected in these nature preserves, some countries do not cooperate. They do not enforce penalties for illegal hunting of protected animals.
- Nevertheless, not all zoos are created the same. Many organizations, like PETA, oppose zoos because the "homes" made for zoo animals meet only their basic needs. Even with man-made areas to fly, swim, climb, and explore, animals are still restricted in their behavior. These groups feel that zoos and even wildlife parks show cruelty against animals that would thrive so much better if they were allowed to live in the wild and be free.



- More often than not, zoos cater to what people want to see. That usually means something large, charismatic, or cute is selected to live in a zoo and be on display. Another attraction to zoos is to see baby animals. In order to get more business, some zoos initiate a breeding program to have babies be on display more frequently. This leads to a surplus of animals at the zoo. Zoo enclosures are made for a certain amount of animals, so this overpopulation, even with babies, makes for crowding and a less than ideal living situation for the animals.
- Supporters of keeping animals out of zoos and nature parks feel it is better for wild animals to live in a natural environment so they can hunt and eat a natural, varied diet. It has been shown that in the wild, animals interact with other species of animals which promotes natural behaviors. Wild animals roam over long distances in search of a mate, food, or water. Also many animals are a part of a social group or live in communities. Living within a community allows them to interact normally and create a social order where a dominant animal can emerge. Living in a zoo or protected environment can restrict all of these innate or inborn behaviors.
- It is true that many of today's zoos are more than just a place to see animals. They have programs to protect endangered species from extinction. Visitors to zoos, or those planning a visit, should also realize that some situations they see are not the best environment for the animals they are planning to see. There are benefits to having zoos, but there are still negative impacts to animal's lives. Perhaps the best way to help animals is to protect them in zoos for a short time and release them back into nature while they still are wild animals.



PRACTICE PLANNING PAGE

Writing Topic:

People have different viewpoints about whether animals, including endangered animals, should live in the wild or in man-made environments. Write an argumentative essay about whether any animal should be kept in a controlled environment, such as zoos or nature parks. Be sure to state a claim and address an opposing viewpoint using evidence presented in both passages.



In the space below, you may PLAN your composition. You might consider using a web, cluster, list, story map, or any other method to help you organize your writing. Do not write your final draft on these pages. Any writing on these pages will not be scored. Write your composition on the lined pages that follow.



PRACTICE PLANNING PAGE



PRACTICE RESPONSE SPACE

Practice Writing Topic:
People have different viewpoints about whether animals, including endangered animals, should live in the wild or in man-made environments. Write an argumentative essay about whether any animal should be kept in a controlled environment, such as zoos or nature parks. Be sure to state a claim and address an opposing viewpoint using evidence presented in both passages.



Practice Response Space (continued)



	Practice Response Space (continued)	
	,	
-		
-		



Practice Response Space (continued)	



Practice Response Space (continued)	



Example of a Well-Written Response

Presented in this section is an example of a well-written paper.

Example Writing Topic:

People have different viewpoints about whether animals, including endangered animals, should live in the wild or in man-made environments. Write an argumentative essay about whether any animal should be kept in a controlled environment, such as zoos or nature parks. Be sure to state a claim and address an opposing viewpoint using evidence presented in both passages.

Example Response

Hove you ever thought that keeping animals in zous is actually beneficial to them in many ways?

That is true because animals are threatned in the wilderness and are exposed to some unhealthy living conditions. However, some people say atherwise because they think animals are not given the same type of freedom as they are in the wild.

That might be true in some cases but the reason why they should be kept in zoos or nature parks far outweighs the cause than why they should. Animals should be kept in zoos or nature parks because, they are being treated with love and care, also they are proctected from all hurt, harm, and danger, and also its increasing the population of endangered species.



Example Response (continued)

Animals that are being kept in zoos are being treated properly with love and cave. For example, Their being fed a proper nutrient diet on a regular schedule so they are able to maintain a healthy lifestyle. Also, animals are receiving medical care from veterinarions to make sure they are properly ourished. Animals are also being proctected from wildlife predators and hunters for example, with the animals being in the zoo they have rangers to watch watch over them just incase they are dangered by anything. All of these benefits allows the animals to live longer than they would in the wilderness.

With arimals living in the zoo comes the benefit of animals being able to be practected from hurt, harm, and danger. They are given the opportunity to live in a safe environment, without having to worry about being threatned by the wildlife. Also, they live in great living conditions. According to the passage, "2000 spend millions of dollars to create bigger and better animal enclosures in order



Example Response (continued)

in order to improve the conditions for the animals Animals lifes were also effected in the wild from pollution caused by humans, with animals living in zoos they are proctected from that happening. endangered animals. That is because, their able to reproduce more. According to the passage animals that are in controlled environments, their numbers can increase and prevent extinction. Animals that have been near extinction have been soved due to being properly cared in zoos Although some might think the 200 is just a place to see animals, the 2005 also have programs to proctect endangered animals from extinction. As you can see, although many people think animals should be kept in the wild for their own benefits, the reason why they shouldn't live in the wild far outweighs why they should. Zoos and nature parks are providing beneficial needs to the animals that can't be provided in the wilderness.



OSTP Grade 8 Holistic Writing Rubric



Score	Description		
4	 Content is well-suited for the audience and task/purpose and the writing maintains a clear focus; ideas are fully developed. For an argumentative response, at least one counterclaim is present. Organization is strong and sustained, creating unity and coherence; contains an engaging introduction, an effective conclusion that follows logically, and smooth, effective transitions that contribute to logical sequencing. Word choice is varied and conveys meaning; language is effective and connects to the audience. Sentence structure is clear and correct, and the writing demonstrates a rich variety of structures, types, and lengths; any errors are minor. The writing demonstrates appropriate control of grammar, usage, and mechanics; errors are minor and do not affect readability. 		
3	 Content is adequate for the audience and task/purpose and the writing has an evident focus; ideas are somewhat developed. Organization is adequate, creating some unity and coherence; introduction and conclusion are appropriate, and sequencing is logical with limited transitions. Word choice is general and includes some variety; language is adequate and attempts to connect to the audience. Sentence structure is correct and the writing demonstrates an adequate variety of structures, types, and lengths; errors may be present but do not interfere with fluency. The writing demonstrates adequate control of grammar, usage, and mechanics; errors are noticeable but do not significantly affect readability. 		
2	 Content is inconsistent for the audience and task/purpose and the writing has an unclear focus; ideas are minimally developed and may be listed. Organization lacks clarity, demonstrating weak unity and coherence; introduction and conclusion are ineffective, there is little or random sequencing, and transitions are limited. Word choice lacks precision and variety; language may be inappropriate, ineffective, simplistic, or vague. Sentence structure lacks control and the writing demonstrates limited variety of structures, types, and lengths; errors interfere with fluency. The writing demonstrates limited control of grammar, usage, and mechanics; errors are distracting and may interfere with readability. 		
1	 Content is irrelevant for the audience and task/purpose and the writing has a confusing focus; ideas are repetitive or lack development. Organization lacks logical direction; there is no evidence of unity or coherence. Word choice is extremely limited or inaccurate; language fails to communicate meaning. The writing may be too short to demonstrate variety. Sentence structure is inappropriate and the writing demonstrates no variety of structures, types, and lengths; errors interfere with fluency. The writing may be too short to demonstrate control of sentence structures. The writing demonstrates minimal control of grammar, usage, and mechanics; errors are numerous and impede readability. 		

Responses receive a score designation of "unscorable" and a performance level of "Below Standard" if they meet any of the following conditions:

- restatement of the task (prompt) or a refusal
- in a language other than English
- illegible, incomprehensible, or otherwise indecipherable
- about a topic different from the assigned task

Grade 8



Grade 8 Mathematics (Pre-Algebra)

What is my student learning?

Students in Pre-Algebra are extending their understanding of numbers to include scientific notation, rational/irrational and square roots. They are using this understanding to solve problems in various contexts. Students are developing their understanding of linear functions and rate of change and using this understanding in real-world and mathematical situations. Students are extending their understanding of equality and inequality to solve problems involving variables. Students are extending their understanding of two- and three-dimensional figures to solve problems involving right triangles, volume, and surface area. Students are collecting, displaying, and interpreting data, including using scatterplots and estimating the line of best fit. Students are calculating and reasoning about experimental probabilities to solve real-world and mathematical problems.

How can I help my student at home?

- Stay positive about math! When you stay positive, your student is more likely to have a positive mindset.
- Every day, ask your student to summarize his or her math class and teach you the concept he or she learned that day.
- Ask your student real-world math questions.
- Have your student explain how they know their answers are correct.
- Research the math involved in different career paths.

Questions to ask your Pre-Algebra Student:

- *At the grocery store:* How much cardboard would it take to make a box to package this item? How much fits inside this container?
- *At the store:* If the store sells four of these shirts per day, how many shirts will they sell in 10 days? How many shirts would they sell in a year?
- *On the drive home:* Graph the car's speed each minute for the entire way home. What patterns do you notice? What is the average rate of change?
- *Commenting on the weather:* If there is a 25% chance of rain each day for the week, what is the probability that it will rain two days in a row?
- At the fair: If it costs \$5 to get into the fair, \$0.25 per carnival game, and \$1.50 per ride, what combination of carnival games can I play and rides can I go on if I spend \$20 total?

Mathematics Practice Questions

The OSTP Grade 8 Mathematics Assessment consists of selected-response (multiple-choice) and technology enhanced items (TEIs) designed to measure our Oklahoma Academic Standards. The practice questions you see here represent the types of questions and interactions your student will see when they take the state test. The tests are designed to be administered on the computer and feature a variety of tools and interactive questions that are more engaging and aligned with $21^{\rm st}$ century teaching and learning practices. The OSTP Practice Test platform can be accessed using the information shown below:

URL: https://okpracticetest.cognia.org/student/login

Login credentials are not required for the Practice Test. Use the drop-down menu under "Select a Test" to select OSTP Practice Test. Then click "Go."

Note: If login credentials are requested, clear your browser's cache and relaunch the Practice Test.

A student's performance on the sample items provided in the OSTP Practice Test platform and in this guide does not predict their overall performance on the OSTP Assessment. The purpose of the sample items is to allow students and parents to familiarize themselves with the types of questions that may be seen. An explanation as to why a particular response is correct or incorrect can be found at the end of this guide with the answer key.

Students in grade 8 will have access to a reference sheet and scientific calculator to use during the mathematics assessment. The reference sheet is available at oklahoma.onlinehelp.cognia.org/reference-sheets/. For the calculator policy, visit https://sde.ok.gov/documents/ostp-accommodation-manuals-companion-documents.

For more information about the Grade 8 Math Standards and/or Assessment, visit the Test and Item Specs at https://sde.ok.gov/sites/default/files/documents/files/OK 21-22 TIS Math G8 ADA.pdf.



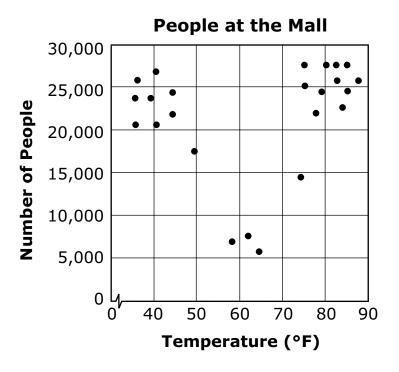
Directions

Read each question and choose the best answer. Then mark your answer on the answer document. Make sure you find the question number on the answer document that matches the question number in the Mathematics Test.

- Caitlin wants to pack her craft supplies in the box with the greatest volume. Which box has the greatest volume?
 - **A** 1 in. 20 in. 2 in.
 - 4 in. 4 in.
 - **C** 3 in. 8 in. 4 in.
 - **D** 2 in. 9 in. 5 in.



This scatter plot shows the number of people at a mall each day and the average temperature for the day.



Based on the scatter plot, which statement is true?

- **F** The number of people at the mall always increases as the temperature rises.
- **G** The number of people at the mall always decreases as the temperature rises.
- **H** Fewer people are at the mall when the temperature is between 70°F and 90°F.
- **J** Fewer people are at the mall when the temperature is between 50°F and 70°F.



Tom has read 11 pages of a 215-page book. He will read 6 pages each day until he finishes the book. Which equation can be used to find the number of days, d, it will take Tom to finish reading the book?

A
$$6 + 11d = 215$$

B
$$11 + 6d = 215$$

C
$$17d = 215$$

D
$$6d = 215$$

4 Brandon used an indoor rock-climbing wall seven times. His climbing times, in minutes, are shown in this list.

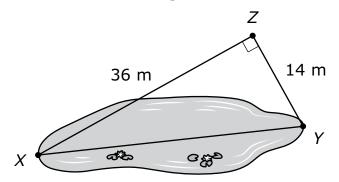
Why is the median the \underline{most} useful measure of central tendency for these times?

- **F** The median is not affected by an outlier.
- **G** The median is equal to the range of the data.
- **H** The median is the time that occurs most often.
- **J** The median is a larger value than the mean of the data.



Use this information to answer the following two questions.

Mathew wants to find the length of a pond. He picks three points and records the measurements, as shown in the diagram.



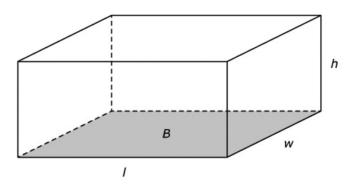
- Which measurement is <u>closest</u> to the length of the pond from point *X* to point *Y* in meters?
 - **A** 10 meters
 - **B** 22 meters
 - C 39 meters
 - **D** 50 meters
- 6 Mathew finds the deepest part of the pond to be $\sqrt{185}$ meters.

Which measurement describes the depth of the pond?

- **F** between 13 and 14 meters
- **G** between 14 and 15 meters
- **H** between 92 and 93 meters
- **J** between 93 and 94 meters



A right rectangular prism has a base area of 24 cm². Its volume, in cubic centimeters, is <u>not</u> a whole number.



Select the measures that could be two of the dimensions of this prism. To select a measure, click the measure. To deselect a measure, click it again.

length = 6 cm width = 4 cm length = 6.1 cm height = 2 cm width = 3.9 cm height = 8.4 cm

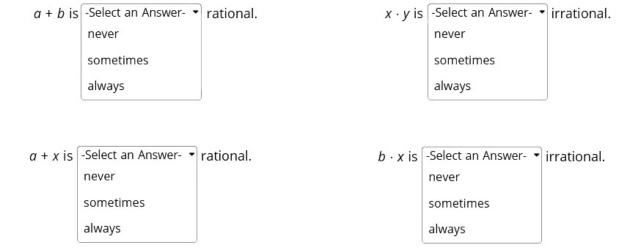
length = 7.5 cm width = 3.5 cm length = 12 cm height = 15.1 cm width = 10.5 cm height = 9 cm



Complete the statements to describe the outcomes of operations with the following numbers.

- q and b are non-zero rational numbers.
- x and y are irrational numbers.

Select the word that best completes each statement. To select a word, click the menu and then click the desired word. To choose a different word, click the menu and click the new word.





Drag each pair of events into the table to show whether the events are dependent or independent. To place a pair of events in the table, click and hold the pair, and then drag it to the desired space. To change the classification of a pair of events, click and hold it, and then drag it to the desired space.

Dependent	Independent

one roll of a red number cube; one roll of a blue number cube

pulling two cards, one at a time, from a deck of playing cards without replacement

pulling one card from a deck of playing cards and rolling a number cube

pulling one card from a deck of playing cards, replacing it, and pulling a second card

10

Match the equation in the left column to the description of the slope and y-intercept of its graph in the right column. To connect an equation to a description, click an equation in the left column and then a description in the right column, and a line will automatically be drawn between them. To remove a connection, hold the pointer over the line until it turns red, and then click it. Each equation in the left column matches to exactly two descriptions in the right column.

$$3x - 2y = 8$$
$$2x + 3y = 12$$
$$3y + 6 = 2x$$

slope =
$$\frac{2}{3}$$

slope = $\frac{3}{2}$
y-intercept = -4
y-intercept = -2
y-intercept = 4

What is my student learning?

In the eighth grade standards, students are expected to demonstrate grade-appropriate proficiency in developing and using models, planning and carrying out investigations, analyzing and interpreting data, using mathematics and computational thinking, engaging in argument from evidence, and obtaining, evaluating, and communicating information; and to use these practices to demonstrate understanding of the disciplinary core ideas.

The performance expectations in eighth grade help students develop a deeper understanding of core ideas in physical, life, and earth and space science. Topics covered in physical science include matter and its interactions, forces and motion, thermal energy in a system, and waves. Life science topics include how life has changed over time and how food provides living things with energy. Earth and space science investigates fossils and geological time, plate tectonics and catastrophic events, and human impact.

How can I help my student at home?

- Acknowledge and encourage your student's interests and natural abilities in science, and help them further develop their interests and abilities over time.
- Encourage your student to observe, ask questions, experiment, tinker, and seek their own understandings of natural and human-made phenomena.
- Foster your student's creative and critical thinking, problem solving, and resourcefulness through everyday tasks such as cooking, doing household chores, gardening, repairing a bike or other household object, planning a trip, and other activities.
- Actively engage with your student during mealtime discussions by talking about books they are reading or television programs about science they have watched.
- Provide opportunities for science learning at home and in the community through outdoor
 play; participation in summer programs; or trips to parks, museums, zoos, nature centers,
 and other interesting science-rich sites in the community.
- Provide your student easy access to science learning resources such as books, educational toys and games, videos/DVDs, and online or computer-based resources.
- Join your student in learning new things about science and technology. Take advantage
 of not knowing all the answers to your student's questions, and embrace opportunities to
 learn science together.
- Discuss science and technology careers. When you encounter people in science-related careers, encourage your student to ask questions about these jobs and the training needed for them.

Science Practice Questions

The OSTP Grade 8 Science Assessment consists of selected-response (multiple-choice) and technology enhanced items (TEIs) designed to measure our Oklahoma Academic Standards. The practice questions you see here represent the types of questions and interactions your student will see when they take the state test. The tests are designed to be administered on the computer and feature a variety of tools and interactive questions that are more engaging and aligned with 21st century teaching and learning practices. The OSTP Practice Test platform can be accessed using the information shown below:

URL: https://okpracticetest.cognia.org/student/login

Login credentials are not required for the Practice Test. Use the drop-down menu under "Select a Test" to select OSTP Practice Test. Then click "Go."

Note: If login credentials are requested, clear your browser's cache and relaunch the Practice Test.

A student's performance on the sample items provided in the OSTP Practice Test platform and in this guide does not predict their overall performance on the OSTP Assessment. The purpose of the sample items is to allow students and parents to familiarize themselves with the types of questions that may be seen. An explanation as to why a particular response is correct or incorrect can be found at the end of this guide with the answer key.

Students in grade 8 will have access to a scientific calculator to use during the science assessment. For the calculator policy, visit https://sde.ok.gov/documents/ostp-accommodation-manuals-companion-documents.

For more information about the Grade 8 Science Standards and/or Assessment, visit the Test and Item Specs at https://sde.ok.gov/sites/default/files/documents/files/OK 21-22 TIS Sci G8 ADA.pdf.



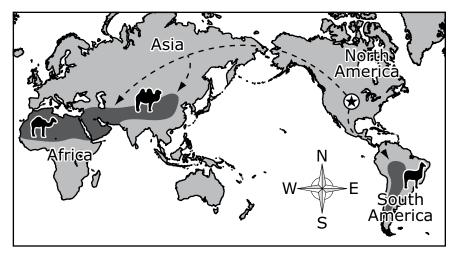
Directions

Read each question and choose the best answer. Then mark your answer on the answer document. Make sure you find the question number on the answer document that matches the question number in the Science Test.

Study the information. Then answer the following three questions.

A student reads a news story about an ancient fossilized camel that was found in western Oklahoma. The student is surprised because the student did not know that camels ever lived in Oklahoma. The student researches camel ancestors.

The student finds that millions of years ago camel ancestors lived in North America. Scientists believe the environment became cooler and drier and over the course of millions of years these ancestors changed and became extinct in North America. The living relatives of camel ancestors are made up of two groups: the present-day camels of Asia and Africa and the present-day llamas. Llamas live in the cool, dry mountain regions of South America. The diagram shows the locations and origins of camels and llamas.



Key

★ = Location of first camel ancestors

r = Present day camels of Africa

= Present day camels of Asia

= Llamas



The student also learns that a fossil of a camel ancestor called the Yukon camel was found in the Arctic. The student is very surprised because the Arctic is a cold environment with long, snowy winters. The present-day camel lives in a desert environment with intense heat and little available food and water. The student makes a chart to compare the present-day camel to both the Yukon camel and the present-day llama.

Traits	Present- day Camel	Present- day Llama	Yukon Camel
Walk on two toes that have foot pads and nails	√	✓	√
Wide, flat feet to walk on soft surfaces	✓		✓
Narrow feet		✓	
Fat hump that can be used for an energy source when food is not available	√		√
Large eyes with thick eyelashes	✓		✓
Teeth that are able to chew rough plants	✓		✓
Teeth that graze on grasses		√	
Have a long neck	√	√	√



The student also learns that a fossil of a camel ancestor called the Yukon camel was found in the Arctic. The student is very surprised because the Arctic is a cold environment with long, snowy winters. The present-day camel lives in a desert environment with intense heat and little available food and water. The student makes a chart to compare the present-day camel to both the Yukon camel and the present-day llama.

Based on the information, which animal is more closely related to the present-day camel?

- **A** the Yukon camel, because it shares more structures and features with the present-day camel
- **B** the llama, because it shares more structures and features with the present-day camel
- **C** the llama, because both the llama and the present-day camel are adapted to live in dry environments
- **D** the Yukon camel, because it lived in an area that is closer to the location of the present-day camel
- 2 Llamas and camels share a common ancestor but have some traits that are different.

Which statement correctly explains the cause of a trait difference between llamas and present-day camels?

- **F** Llamas' feet are more narrow than present-day camels' feet because llamas with narrow feet were better able to survive in their environment.
- **G** Llamas have different teeth than present-day camels because the grass in the llamas' environment caused their teeth to change shape.
- **H** Present-day camels migrated north, which caused a fat hump to start growing on their backs.
- **J** Present-day camels that had wide, flat feet migrated to find an environment with soft surfaces so they could survive better.



Which explains why the Yukon camel and the present-day camel have similar traits?

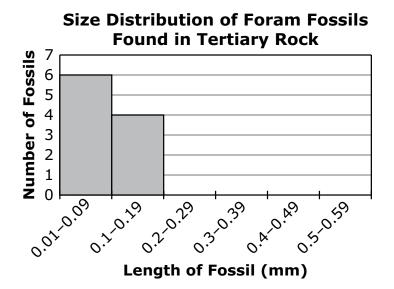
- A Present-day camels have not yet had their traits changed by the desert environment.
- **B** Present-day camels that migrated from the Arctic are still better adapted to the arctic environment.
- **C** The Yukon camel developed traits for the desert environment and had to migrate in order to survive.
- **D** The Yukon camel's traits that helped it survive in the Arctic are also helpful for survival in the desert.

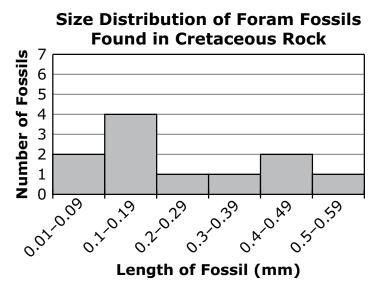


Study the information. Then answer the following three questions.

To answer questions about Earth's history, students looked at rock samples from different layers of the ocean floor. The rock samples contained fossils of very small ocean organisms called forams.

Some of the rock formed during the Cretaceous time period from 145.5 to 65.5 million years ago, before an event called the K-T extinction. The rest of the rock formed during the Tertiary time period from 65.5 to 35.4 million years ago, after the K-T extinction. In their investigation, the students measured the lengths of the foram fossils in the rock samples. The graphs show the size ranges of the foram fossils in rock samples from each time period.







4 Which statement is supported by the data in the two graphs?

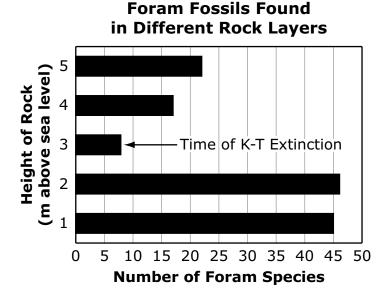
- **F** Forams of all sizes had more food sources in the Cretaceous period.
- **G** Forams with a larger size had more predators in the Cretaceous period.
- **H** Forams with a smaller size had a survival advantage in the Tertiary period.
- **J** Forams that were mid-sized had a higher reproductive rate in the Tertiary period.

Based on the information, how are the foram fossils from the two time periods different?

- **A** The Cretaceous fossils are found in more locations than the Tertiary fossils.
- **B** The Cretaceous fossils show a greater variety of body size than the Tertiary fossils.
- **C** The Cretaceous fossils were more successful than Tertiary fossils at surviving the K-T extinction.
- **D** The Cretaceous fossils became more common and the Tertiary fossils disappeared from the fossil record.



The students also gathered data about the number of fossilized foram species in rock layers at different heights above sea level from the Cretaceous and Tertiary time periods.



What is the <u>most likely</u> reason for the difference in the number of foram species in the layers from 3 to 5 meters above sea level?

- **F** Individual forams became different species until the time of the K-T extinction.
- **G** The number of foram species decreased steadily until the time of the K-T extinction.
- **H** The surviving foram species diversified to fill the available habitats after the K-T extinction.
- **J** Several foram species moved from other habitats in the world to this location after the K-T extinction.



Study the information. Then answer the following three questions.

Students are learning about balanced and unbalanced forces and design an investigation using a water bottle and balls of different masses. Their investigation includes the following steps:

- 1. Fill one water bottle halfway with water and stand it on the floor 50 cm from a starting point.
- 2. Select three balls of different masses.
- 3. Roll the balls one at a time from the starting point toward the standing water bottle. Use the same amount of force to roll each ball.
- 4. Roll each ball until it hits the center of the water bottle.
- 5. Record the observations of what happens when the ball hits the center of the water bottle.

The table shows the results that the students recorded.

Mass of Ball (g)	Ball Rolled Backward	Water Bottle Pushed 0-10 cm	Water Bottle Pushed > 10 cm
20	X		
57	Х	Х	
117			Х



Decide which measurements represent the independent variable, a controlled variable, and/or the dependent variable in the students' investigation.

Match each measurement in the first column to its correct role in this investigation shown in the second column. To connect a measurement and its role in the investigation, click the measurement and then the role, and a line will automatically be drawn between them. To remove a connection, hold the pointer over the line until it turns red, and then click it. Each role in the second column may match one, more than one, or no measurements in the first column.

Mass of water bottle

Movement of water bottle

Mass of balls

Distance of bottle from starting point

Independent Variable

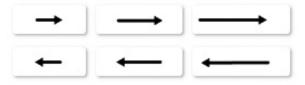
Controlled Variable

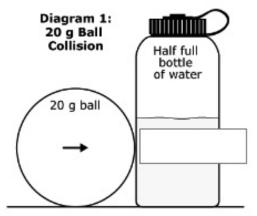
Dependent Variable

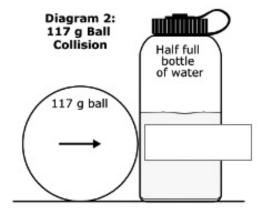


Drag the arrows into the boxes to show the reaction force of the bottle at the moment of collision in each diagram.

To place an arrow in a diagram, click and hold the arrow, and then drag it to the desired position. To change an arrow, click and hold it, and then drag it back to the original location. The length of each arrow shows the amount of relative force (longer arrow = greater force). You may use each arrow once, more than once, or not at all.









- **9** Which added step will provide more evidence of how the water bottle mass affects forces in the students' investigation?
 - **A** Fill the water bottle completely with water.
 - **B** Roll each ball until it hits the water bottle three times.
 - **C** Roll the ball toward the water bottle with less force.
 - **D** Increase the distance the ball rolls toward the water bottle to 100 cm.

	English Language Arts		
Number	Reporting Category	Item Distractor Rationales	
1	Vocabulary	 A. As used in paragraph 4, the high school coaches are looking closely at every move the players make on the court, not unfairly judging them. B. Correct. The coaches are looking closely at every move the players make on the court as a consideration for future placement on a high school team. C. As used in paragraph 4, the high school coaches are looking closely at every move the players make on the court, not loudly criticizing them. D. As used in paragraph 4, the high school coaches are looking closely at every move the players make on the court, not passionately cheering them. 	
2	Reading/Writing Process	 F. This is a detail presented only in paragraph 4. G. This is a detail presented in both paragraphs, but the information about the all-city team is important to include in the summary. H. Correct. This sentence provides a summary of details for both paragraphs 3 and 4. J. This does include details from both paragraphs but does not provide a summary of the paragraphs. 	
3	Critical Reading/Writing	 A. Correct. This sentence introduces the conflict that the narrator and Megan experience. B. The theme of the passage is stated in paragraph 18. This sentence does not support the theme of the passage. C. This sentence is not describing Megan or the narrator but the conflict they are experiencing. D. This sentence is not stating or developing a point of view. 	
4	Critical Reading/Writing	 F. This is the role of the narrator when the passage is written in the omniscient third person point of view, not the first person point of view. G. Correct. The first-person point of view allows the reader to have an understanding of how the narrator is feeling and what she is thinking as events unfold in the story. H. The narrator is an active participant in this story as one of the main characters. J. The narrator is not telling this story as a motive to persuade the reader to think one way or the other. 	
5	Critical Reading/Writing	 A. Sequencing of process and steps occurs in paragraphs 2-6, not paragraphs 7-10. B. A problem and solution structure is not presented in paragraphs 7-10. C. Correct. Paragraphs 7-10 detail the effect of pushing different sizes of wire through ice and how it causes the ice to melt or not. D. The passage does not make a claim or provide evidence to support a claim about how pressure is used in the activity. 	

	English Language Arts		
Number	Reporting Category	Item Distractor Rationales	
6	Critical Reading/Writing	 F. This sentence is a fact because it provides information about materials needed for the activity. G. Correct. This is an example of an opinion because the next part being described may not be tricky for all persons doing the activity. H. This sentence is a fact because it provides information about how pressure affects water. J. This sentence is a fact because it provides information about how pressure affects water. 	
7	Reading/Writing Process	 A. Though some of the information may be surprising to the reader, the selection is mainly about how to do the activity. B. Correct. This science activity appears to be fun and easy to do. C. Though information is presented about temperature changes, the selection is mainly about how to do the activity. D. The experiment is not about how ice forms, but how pressure melts ice. 	
8	Research	 F. This activity is not something that would have to be done in a classroom, so asking a teacher is not the best way to test the accuracy of the information. G. Correct. Hands-on experience with the activity is the best way to test the accuracy of the information. H. You could research the information provided about the activity on the internet, but doing it yourself is the best way to test the accuracy of the information. J. You could get additional information from a book, but experiencing the activity is the best way to test the accuracy of the information. 	
9	Language	 A. This format incorrectly contains sentence fragments. B. This format incorrectly has a sentence fragment. C. Correct. This format contains a complete sentence, with no fragments or run-ons. D. This format incorrectly has two sentence fragments. 	
10	Language	 F. Correct. The verb is in the indicative mood because it is just stating a fact. G. The imperative mood is a command, but this verb is just stating a fact. H. The conditional mood depends on something else to happen, but this verb is just stating a fact. J. The subjunctive mood is stating a wish or something contrary to fact, but this verb is stating a fact. 	

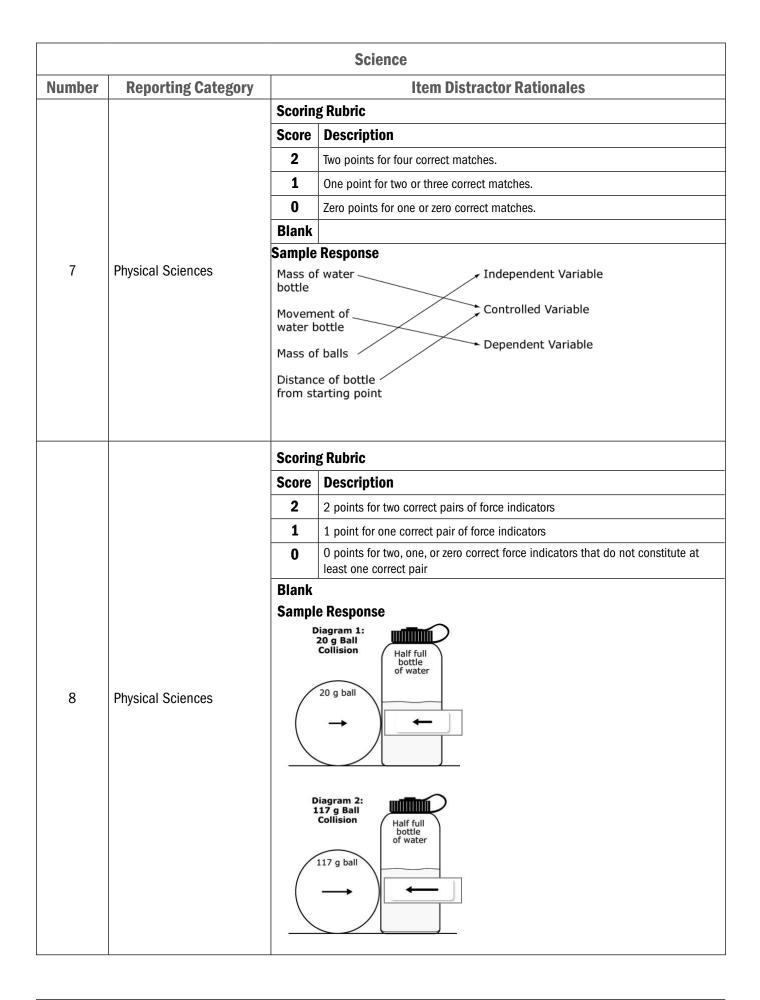
	Mathematics		
Number	Reporting Category	Item Distractor Rationales	
1	Geometry & Measurement	 A. The student chose the prism with the greatest single side length. B. The student thought a cube would have a greater volume than a rectangular prism. C. Correct. The student demonstrated an ability to determine the volume of rectangular prisms. D. The student chose the prism with the greatest width. 	
2	Data & Probability	 F. The student does not know how to read the data displayed on the scatterplot. G. The student saw that the data decreased from the left to the middle. H. The student does not know how to read the data displayed on the scatterplot or confused fewer and more. J. Correct. The student demonstrated an ability to interpret data displayed on a scatterplot. 	
3	Algebraic Reasoning	 A. The student confused the slope and the <i>y</i>-intercept. B. Correct. The student demonstrated an ability to write a linear equation for a real-world problem with one variable. C. The student did 11<i>d</i> + 6<i>d</i>. D. The student ignored the 11 pages already read. 	
4	Data & Probability	 F. Correct. The student demonstrated an ability to explain how outliers affect measures of central tendency. G. The student confused median and range. H. The student defined median, but this did not answer the question. J. The student chose an explanation that is not true for this data set, nor did it answer the question. 	
5	Geometry & Measurement	 A. Balance distractor B. The student computed 36 – 14. C. Correct. The student demonstrated an ability to use the Pythagorean Theorem to solve a problem. D. The student computed 36 + 14. 	
6	Number & Operations	 F. Correct. The student demonstrated an ability to find the square root of a number as between two consecutive positive integers. G. Balance distractor H. The student computed 185 ÷ 2. J. The student computed 185 ÷ 2 incorrectly. 	

		Mati	hematics		
Number	Reporting Category		Item Distra	ctor Rationales	
		Sample Distractor Correct	Rationales:		
		length = 6 cm		width = 3.9 cm	
		width = 4 cm		height = 8.4 cm	
			length = 12 cm		
			height = 15.1 cm		
		Incorrect			_
	Coordania 0	length = 6 cm			
7	Geometry & Measurement	width = 4 cm			
				width = 10.5 cm	
				height = 9 cm	
		The student identific	ed only the dimensi	ons that show an	area of 24 cm ² .
			length = 6.1 cm	width = 3.9 cm	
			height = 2 cm	height = 8.4 cm	
		length = 7.5 cm	length = 12 cm	width = 10.5 cm	
		width = 3.5 cm	height = 15.1 cm	height = 9 cm	
		The student selecte	d all dimensions tha	at included at leas	t one non-whole number.
		Sample Distractor	Rationales:		
		Correct a + b is [always] ra	tional.	$x \cdot y$ is [somet	times] irrational.
		a + x is [never] ration		is [always] irratio	•
		Incorrect	Maria I	and the following	al formation of
8	Number & Operations	a + b is [always] ra a + x is [never] ration		$x \cdot y$ is [always] irration	•
					s involved, the answer
		a + b is [always] ra a + x is [always] ra	tional. $b \cdot x$	is [never] irration	times] irrational. al.
		The student confuse	ed rational and irrat	ional numbers.	

cube;
eck of a number
eck of , and
a time, rds

Number Reporting Category Item Distractor Rationales Dependent Independent pulling two cards, one at a time, from a deck of playing cards without replacement one roll of a red number cube; one roll of a blue number cube; one roll of a blue number cube pulling one card from a deck of playing cards, replacing it, and pulling a second card pulling one card from a deck of playing cards and rolling a number cube The student thought that pulling two cards, with and without replacement, is always a dependent event. Sample Distractor Rationales: Correct slope = $-\frac{2}{3}$ $3x - 2y = 8$ slope = $\frac{3}{2}$ y -intercept = -4 y -intercept = -4 y -intercept = -2			Mathematics	
pulling two cards, one at a time, from a deck of playing cards without replacement Data & Probability pulling one card from a deck of playing cards, replacing it, and pulling a second card The student thought that pulling two cards, with and without replacement, is always a dependent event. Sample Distractor Rationales: Correct $ slope = -\frac{2}{3} $ $ 3x - 2y = 8 $ $ 2x + 3y = 12 $ $ y-intercept = -4 $ $ y-intercept = -4 $ $ y-intercept = -2 $ $ y-intercept = -2 $ $ y-intercept = -2 $ $ y-intercept = 4 $ Incorrect Incorrect $ slope = -\frac{2}{3} $	Number	Reporting Category	Item Dist	ractor Rationales
pulling one card from a deck of playing cards without replacement pulling one card from a deck of playing cards, replacing it, and pulling a second card The student thought that pulling two cards, with and without replacement, is always a dependent event. Sample Distractor Rationales: Correct Slope = $-\frac{2}{3}$ $3x - 2y = 8$ $2x + 3y = 12$ y -intercept = -4 y -intercept = -4 y -intercept = -4 Incorrect I			Dependent	Independent
cont. Data & Probability	L Data X, Propanilit		from a deck of playing cards	
always a dependent event. Sample Distractor Rationales: Correct $ slope = -\frac{2}{3} $ $ slope = \frac{2}{3} $ $ slope = \frac{3}{2} $ $ y-intercept = -4 $ $ y-intercept = -2 $ $ y-intercept = 4 $ Incorrect $ slope = -\frac{2}{3} $ $ slope = -\frac{3}{2} $ $ y-intercept = -2 $ $ y-intercept = 4 $ Incorrect		Data & Probability	playing cards, replacing it, and	playing cards and rolling a number
Correct $ slope = -\frac{2}{3} $ $ 3x - 2y = 8 $ $ slope = \frac{2}{3} $ $ slope = \frac{3}{2} $ $ y-intercept = -4 $ $ y-intercept = -2 $ $ y-intercept = 4 $ 10 Algebraic Reasoning $ lncorrect $ $ slope = -\frac{2}{3} $			always a dependent event.	cards, with and without replacement, is
2x + 3y = 12 $y-intercept = -4$ $y-intercept = -2$ $y-intercept = 4$	10	Algebraic Reasoning	Correct $3x - 2y = 8$ $3y + 6 = 2x$ $3y - 6 = 2x$ $3x - 2y = 8$ $3x - $	$\frac{2}{3}$ $\frac{3}{2}$ $\text{cept} = -4$ $\text{cept} = -2$ $\text{cept} = 4$ $\frac{-2}{3}$ $\frac{2}{3}$ $\frac{3}{2}$ $\text{cept} = -4$ $\text{cept} = -2$

	Science		
Number	Reporting Category	Item Distractor Rationales	
1	Life Science	 A. Correct. The many anatomical similarities between the Yukon camel and the present-day camel show that they are more closely related. B. The student might think that an animal that is extinct would not be as closely related as an extant animal. C. The student might think that the environment in which the animals live is the biggest determinant of the relatedness between the animals. D. The student might think that location is the most important determinant of the relatedness between the animals. 	
2	Life Science	 F. Correct. Llamas with narrower feet were better able to survive in the mountains and were able to better pass on that trait to more offspring. G. The student may have thought that the environment can make direct changes to the llamas. H. The student may have thought that the act of migrating would cause a change to a camel. J. The student may have thought the adaptation comes before the introduction to a new environment. 	
3	Life Science	 A. The student may have thought that the environment changes traits. B. The student may not have known that camels would not have survived better in the desert environment unless they were more suited for the desert than the arctic. C. The student may have thought that animals adapt to an area and then seek it out. D. Correct. The shared traits of the two camels provide a survival advantage in both environments. 	
4	Life Science	 F. The student may think that the greater variety of Cretaceous forams indicates that were more food sources. G. The student may think that the greater variety of Cretaceous forams indicates that were more predators. H. Correct. The average foram size decreased in the Tertiary period which indicates that smaller size was an advantage. J. The student may read the Cretaceous graph and may think the data reflects reproductive rates. 	
5	Life Science	 A. The student may think that the different rocks come from different locations. B. Correct. The Tertiary graph shows sizes only from 0.01–0.19 mm, while the Cretaceous graphs shows sizes from 0.01–0.59 mm. C. The student may be confused regarding the timing of the K-T extinction. D. The student may think that the zero values in the graph indicate that the fossils disappeared. 	
6	Life Science	 F. The student may think that individuals become different species. G. The student may think that moving down from the surface is going forward in time rather than in reverse. H. Correct. The number of species increases from layer 3-5 indicating that diversification occurred. J. The student may think that migration is the most likely explanation. 	



Science		
Number	Reporting Category	Item Distractor Rationales
9	Physical Sciences	 A. Correct. Adding more water to the water bottle will increase the mass of the water bottle. B. The student may think that hitting the bottle more times will increase the mass of the bottle. C. The student may think that rolling the ball with less force will affect the water bottle mass. D. The student may think that increasing the distance the ball rolls toward the water bottle will affect the water bottle mass.



ANSWER SHEET

USE NO.2 PENCIL ONLY

ENGLISH LANGUAGE ARTS

- 1 (A) (B) (C) (D)
- 2 F G H J
- **3** (A) (B) (C) (D)
- 4 F G H J
- **5** A B C D
- 6 F G H J
- 7 A B C D
- 8 F G H J
- 9 A B C D
- 10 F G H J



MATHEMATICS

- 1 (A) (B) (C) (D)
- 2 F G H J
- **3** (A) (B) (C) (D)
- 4 F G H J
- 5 A B C D
- 6 F G H J
- **7** TEI
- 8 TEI
- 9 TEI
- **10** TEI

STOP

SCIENCE

- 1 A B C D
- 2 F G H J
- 3 A B C D
- 4 F G H J
- 5 A B C D
- 6 F G H J
- **7** TEI
- 8 TEI
- **g** (A) (B) (C) (E

STOP

